# Key Stage 1—Light and Dark—Autumn 2nd 2018

Week 1: Firework Poetry



Week 2:



Week 3:



Week 4:



Week 5:



Week 6/7:




Week 8: Instructional



#### Session 1: Art: Colour Mixing Fireworks.

LO: To use a variety of materials for creating paint effects. To understand how primary colours are mixed to make all colours.





Session 2: ICT: Bonfire Displays

LO: To use technology purposefully to create, organise, digital content.

Children taught how to use the tools within Microsoft Paint program to create a bonfire display.



Session 3: History. Guy Fawkes.

LO: To understand events beyond living memory and their importance to British Culture.

**Retelling Guy Fawkes** story with puppets.



#### Session 4: Science: Chemical Reactions

Key Stage 1 (Years 1 and 2)

- Ask simple questions and recognise they can be answered in different ways
  Observe closely using simple equipment
- Perform simple tests
- Identify and classify
- Use observations and ideas to suggest answers to questions Gather and record data to help in answering question:


Children conducting 'firework' investigation, making predictions on the outcome and observing the results.



Session 5: Art: Poppies.

LO: I can use a range of materials creatively.

Children creating 3D poppies for the whole school remembrance WWI Centenary project.



Session 6: Art: Diwali Lamps.

LO: I can use sculpture to develop and share my

Children creating, from clay a Diwali lamp for the Festival of Light. To be decorated in patterns depicting traditional style.



## Session 7: Geography: Indian Village. Physical

LO: To understand the difference between Brandon as a location and the location of a village in India.

Creating an Indian Village—to compare with Brandon Town.



Session 8: Geography: Indian Village. Human

LO: To understand the difference between the way of life in Brandon

and a village in India.

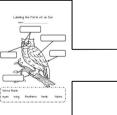
Learning about daily life within an Indian Village.



Session 9: Science: Owls

LO: To identify and name common animals (owls) and their main features.

Children labelling owls, learn-



ing vocabulary + Owl visit.

### Session 10: Science: Food Chains.

LO: To describe how animals obtain their food from plants and other animals, using the idea of a simple food chain.

Making life-the-flap food chain.



# Session 11: Science: **Owls. ICT: Researching**

LO: To identify and name common animals (owls) and their main features.

Owl top trumps.



# Session 12: Science: Shadows.

LO: To understand that light travels in a straight line and that objects can block the path of light to

Shadow Puppets.

cause a shadow.



